

ACGR Sector Snapshot

2024 RTP Scholarship Base Rates

Contents

OVERVIEW	
RTP STIPEND BASE RATES BY INSTITUTION	3
RTP STIPEND DURATION BY INSTITUTION	4
RTP STIPEND BASE RATES BY STATE	
RTP STIPEND DURATION BY STATE	8
RTP STIPEND BASE RATES BY NETWORK	10
RTP STIPEND DURATION BY NETWORK	12
INDIGENOUS RTP STIPEND BASE RATE BY INSTITUTION	14
INDIGENOUS RTP STIPEND DURATION BY INSTITUTION	14
INDIGENOUS RTP STIPEND BASE RATES BY STATE	17
INDIGENOUS RTP STIPEND DURATION BY STATE	19
INDIGENOUS RTP STIPEND BASE RATES BY NETWORK	21
INDIGENOUS RTP STIPEND DURATION BY NETWORK	23

Overview

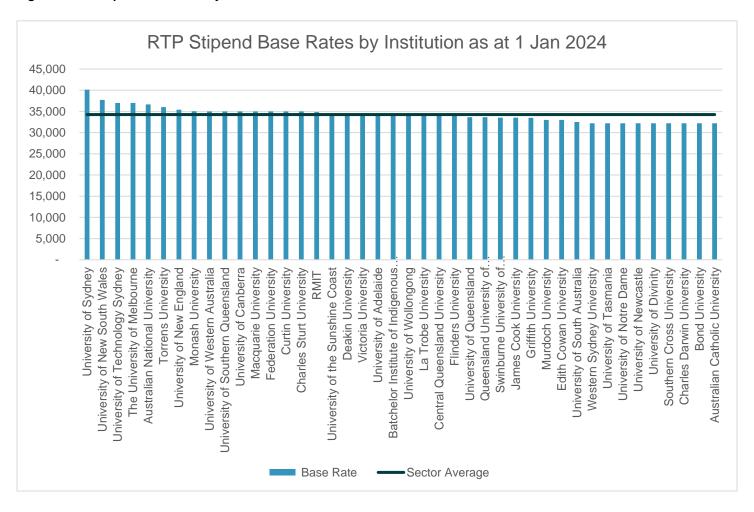
The Research Training program (RTP) provides block grants to higher education providers (HEPs) to support domestic and overseas students undertaking higher degrees by research (HDRs). This includes both research doctorates and research masters degrees. Students can be offered RTP scholarships to offset tuition fees, provide a stipend for general living costs and provide allowances related to the ancillary costs of HDRs.

The Australian Council of Graduate Research surveyed 42 member institutions, representing 100% of HEPs offering RTP stipends across Australia on RTP stipend base rates (not including any additional top-ups made by individual institutions on top of the base rate) for HDRs undertaking full-time research doctorates as of 1 January 2024. The survey was undertaken in repose to the Australian Universities Accord Report recommendation to lift the RTP stipend base rate. This report presents the survey findings to paint a whole sector picture of the dollar value and duration of RTP stipends across the Australian higher education sector.

RTP Stipend Base Rates by Institution

The sector average RTP base rate stipend for 2024 is \$34,244.

Figure 1. RTP Stipend base rates by institution as at 1 Jan 2024.



RTP Stipend Duration by Institution

The sector average RTP base rate duration (minus extensions) for 2024 is 3.3 years.

Figure 2. RTP Stipend duration by institution as at 1 Jan 2024.

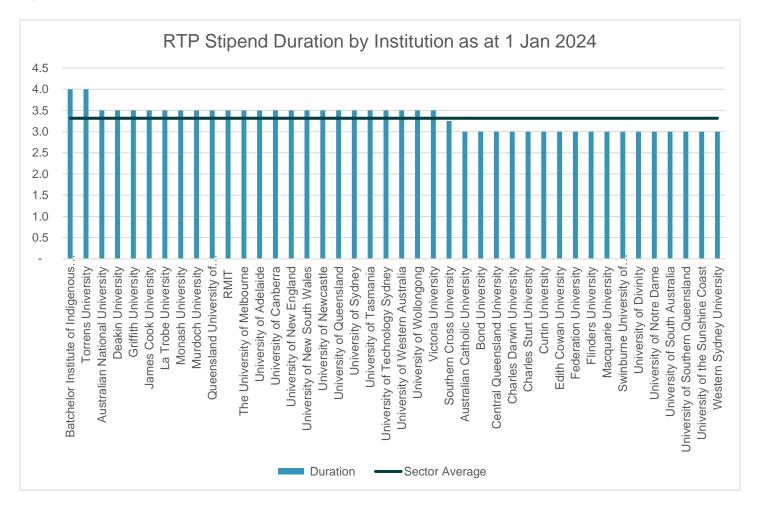


Table 1. RTP Stipend base rates and duration as at 1 Jan 2024.

Institution	RTP Base Rate \$ Jan 2024	RTP Stipend Duration (years) Jan 2024	RTP Stipend Extension Jan 2024
University of Sydney	40,109	3.5	
University of New South Wales	37,684	3.5	
The University of Melbourne	37,000	3.5	
University of Technology Sydney	37,000	3.5	
Australian National University	36,652	3.5	3 -6 months
Torrens University	36,000	4	
University of New England	35,411	3.5	
Monash University	35,013	3.5	
University of Canberra	35,000	3.5	

University of Southern			
Queensland	35,000	3	6 months
University of Western Australia	35,000	3.5	
Charles Sturt University	35,000	3	6 months
Curtin University	35,000	3	3-6 months
Federation University	35,000	3	6 months
Macquarie University	35,000	3	0
RMIT	34,841	3.5	
University of the Sunshine Coast	34,450	3	6 months
Deakin University	34,400	3.5	0
Victoria University	34,320	3.5	
Sector average	34,244	3.3	
University of Adelaide	34,210	3.5	
Batchelor Institute of Indigenous	3 1,210	3.3	
Tertiary Education	34,192	4	
Tertiary Education	3 1,132	•	6 months. Students with a
			disability up to 18 months -
			12 months over RTP 4-year
			cap funded by La Trobe
La Trobe University	34,000	3.5	University.
University of Wollongong	34,000	3.5	•
Central Queensland University	34,000	3	6-12 months
Flinders University	33,990	3	6 months
University of Queensland	33,641	3.5	3 months
Queensland University of			
Technology	33,637	3.5	
James Cook University	33,500	3.5	
Swinburne University of			
Technology	33,500	3	6 months
Griffith University	33,480	3.5	6 months
Edith Cowan University	33,000	3	6 months
Murdoch University	33,000	3.5	
University of South Australia	32,500	3	up to 6 months
Western Sydney University	32,192	3	6 months
Australian Catholic University	32,192	3	6 months
University of Newcastle	32,192	3.5	
University of Tasmania	32,192	3.5	
Southern Cross University	32,192	3.25	
Bond University	32,192	3	
Charles Darwin University	32,192	3	
University of Divinity	32,192	3	
University of Notre Dame	32,192	3	12 months

RTP Stipend Base Rates by State

Figure 3. RTP Stipend base rate averages by state as at 1 Jan 2024.

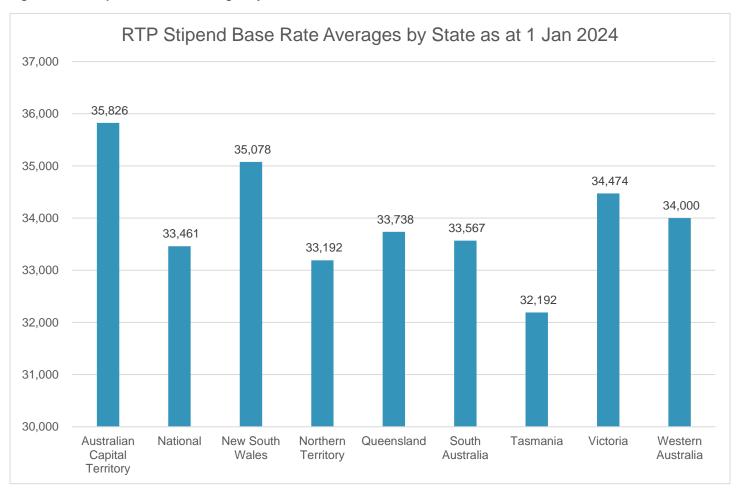


Table 2. RTP Stipend rates by institution and averages by state as at 1 Jan 2024.

State & Institution	RTP Base Rate \$ at Jan 2024
Australian Capital Territory	35,820
Australian National University	36,652
University of Canberra	35,000
National	33,46
Australian Catholic University	32,192
Torrens University	36,000
University of Notre Dame	32,192
New South Wales	35,078
Charles Sturt University	35,000
Macquarie University	35,000
Southern Cross University	32,192
University of New England	35,41:
University of New South Wales	37,684

University of Newcastle 32,192 University of Sydney 40,109 University of Technology Sydney 37,000 University of Wollongong 34,000 Western Sydney University 32,192 Morthern Territory 33,192 Batchelor Institute of Indigenous Tertiary Education 34,192 Charles Darwin University 32,192 Queensland 33,3788 Bond University 34,000 Central Queensland University 34,000 Griffith University 33,500 Queensland University of Technology 33,637 University of Queensland 33,641 University of Southern Queensland 33,641 University of Southern Queensland 33,567 Filinders University 33,990 University of Adelaide 34,450 University of Adelaide 34,210 University of Teamania 32,250 Tasmania 32,250 Tasmania 32,292 Victoria 34,474 Deakin University 35,000 Monash Universi		
University of Technology Sydney 37,000 University of Wollongong 34,000 Western Sydney University 32,192 Northern Territory 33,192 Batchelor Institute of Indigenous Tertiary Education 34,192 Charles Darwin University 32,192 Charles Darwin University 32,192 Central Queensland 33,738 Bond University 34,000 Griffith University 33,500 Griffith University 33,500 Griffith University 33,500 University of Technology 33,637 University of Technology 33,637 University of Technology 33,637 University of Southern Queensland 35,000 University of the Sunshine Coast 34,450 South Australia 33,567 Flinders University of Southern Queensland 34,210 University of South Australia 32,500 Tasmania 32,192 University of Tasmania 32,192 University of Tasmania 32,192 Victoria 34,474 Deakin University 34,000 La Trobe University 34,000 Monash University 34,000 Monash University 34,000 Monash University 34,000 Monash University 34,000 University of Melbourne 37,000 University of Melbourne 37,000 University of Melbourne 37,000 University of Divinity 32,192 Victoria University 34,000 University of Melbourne 37,000 University of Melbourne 37,000 University of Divinity 32,192 Victoria University 34,000 University of Melbourne 37,000 Un		
University of Wollongong Western Sydney University 32,192 Northern Territory Batchelor Institute of Indigenous Tertiary Education Charles Darwin University 32,192 Queensland 33,738 Bond University 34,000 Griffith University 33,490 Gueensland University 33,490 Griffith University 33,500 Queensland University 33,637 University of Queensland University of Technology University of Queensland University of Southern Queensland University of Southern Queensland University of Adelaide University of Adelaide University of South Australia 32,500 Tasmania 32,192 University of South Australia 32,192 University of Technology University Deakin University Pederation University South Australia 32,192 University of Melbourne University South Australia 33,400 University South Australia 33,400 University of Adelaide 34,400 Federation University 35,000 La Trobe University 35,000 La Trobe University 35,000 University of Melbourne University of Melbourne University of Melbourne University of Melbourne University 34,320 Western Australia 34,000 University of Outiversity 34,320 Western Australia 34,000 University of South Murdor University 33,000 University of South Murdor University 33,000 University of South Melbourne University of Outiversity 33,000 University of Outiversity 33,000 University of Outiversity 33,000 University of Outiversity 33,000 University of South Australia	, , ,	
Western Sydney University32,192Northern Territory33,192Batchelor Institute of Indigenous Tertiary Education34,192Charles Darwin University32,192Queensland33,738Bond University32,192Central Queensland University34,000Griffith University33,480James Cook University of Technology33,530Queensland University of Technology33,641University of Queensland35,000University of Southern Queensland35,000University of the Sunshine Coast34,450South Australia33,590University of Adelaide34,210University of South Australia32,500Tasmania32,192University of Tasmania32,192University of Tasmania34,474Deakin University34,400Federation University34,400Monash University35,000Monash University of Technology33,500The University of Melbourne37,000University of Western Australia30,000Murdoch University33,000University of Western Australia35,000		
Northern Territory 33,192 Batchelor Institute of Indigenous Tertiary Education 34,192 Charles Darwin University 32,192 Queensland 33,738 Bond University 34,000 Central Queensland University 34,000 Griffith University 33,480 James Cook University 33,500 Queensland University of Technology 33,637 University of Queensland 35,000 University of Southern Queensland 35,000 University of the Sunshine Coast 34,450 South Australia 35,567 Flinders University 33,990 University of Adelaide 34,210 University of South Australia 32,500 Tasmania 32,192 University of Tasmania 32,192 Victoria 34,474 Deakin University 34,400 Federation University 35,000 Monash University 35,003 RMIT 34,841 Swinburne University of Technology 35,003 The University of Melbourne 37,000 University of Melbourne 37,000 University of Melbourne 34,320 Victoria University 34,320 Western Australia 35,00		34,000
Batchelor Institute of Indigenous Tertiary Education Charles Darwin University 32, 192 Queensland 33,738 Bond University 34,000 Griffith University 33,480 James Cook University 33,500 Queensland University 33,500 University of Technology University of Queensland University of Southern Queensland University of Southern Queensland University of He Sunshine Coast South Australia Filinders University University of Adelaide University of South Australia 32,500 Tamania 32,192 Victoria 34,474 Deakin University Deakin University South Australia South Cowan University South Australia South Cowan University South Cowan University South Australia South Cowan University South		32,192
Charles Darwin University Queensland Bond University Griffith University 32,192 Central Queensland University 33,480 James Cook University 33,800 Queensland University 33,500 Queensland University of Technology 33,637 University of Queensland 33,641 University of Southern Queensland 33,645 South Australia 33,567 Finders University 33,990 University of Adelaide University of South Australia 32,500 Tasmania 32,192 University of South Australia 32,192 University of Tasmania 32,192 Victoria Deakin University 34,400 Federation University 35,000 Monash University 36,000 Monash University 37,000 Monash University 38,801 RMIT 38,811 Swinburne University of Technology The University of Melbourne University of Melbourne University of Melbourne University of Divinity 32,192 Victoria University 33,500 University of Divinity 33,500 University of Divinity 33,900 University of Divinity 33,900 University of Divinity 33,900 University of Divinity 33,900 University of Melbourne University of Melbourne University of Divinity 33,900 University of Divinity 33,900 University of Western Australia 33,000 University of Western Australia 33,000 University of Western Australia 33,000	Northern Territory	33,192
Queensland 33,738 Bond University 32,192 Central Queensland University 34,000 Griffith University 33,480 James Cook University 33,500 Queensland University of Technology 33,637 University of Queensland 33,641 University of Southern Queensland 35,000 University of Southern Queensland 34,450 South Australia 33,567 Flinders University 33,990 University of Adelaide 34,210 University of South Australia 32,500 Tasmania 32,192 University of Tasmania 32,192 University of Tasmania 32,192 Victoria 34,474 Deakin University 34,400 Federation University 34,000 Monash University 34,000 Monash University of Technology 33,500 The University of Melbourne 37,000 University of Divinity 32,192 Victoria University 34,320 Western Australia 34,000	Batchelor Institute of Indigenous Tertiary Education	34,192
Bond University 32,192	Charles Darwin University	32,192
Central Queensland University 33,480 Griffith University 33,480 James Cook University 33,500 Queensland University of Technology 33,637 University of Queensland 33,641 University of Southern Queensland 35,000 University of the Sunshine Coast 34,450 South Australia 33,567 Flinders University 33,990 University of Adelaide 34,210 University of South Australia 32,500 Tasmania 32,192 University of Tasmania 32,192 Victoria 34,470 Peakin University 54,400 Federation University 35,000 La Trobe University 36,000 Monash University 37,000 University of Melbourne 37,000 University of Melbourne 37,000 University of Divinity 32,192 Victoria University 33,500 University of Divinity 33,000 University of Melbourne 33,000 University of Melbourne 33,000 University of Divinity 33,000 University of Melbourne 33,000 University of Mestern Australia 33,000 University of Western Australia 33,000	Queensland	33,738
Griffith University James Cook University James Cook University of Technology Queensland University of Technology Juniversity of Queensland Jas,641 University of Southern Queensland Jas,6500 University of the Sunshine Coast Jas,450 South Australia Jas,567 Flinders University Juniversity of Adelaide Juniversity of South Australia Jas,2500 University of South Australia Jas,2500 Tasmania Jas,2192 University of Tasmania Jas,2192 University of Tasmania Jas,2192 Victoria Jas,474 Deakin University Jas,000 La Trobe University Jas,000 La Trobe University Jas,000 Monash University Jas,000 The University of Technology Jas,500 The University of Melbourne Jas,000 University of Melbourne Jas,000 University of Divinity Jas,2192 Victoria University Jas,200 University of Divinity Jas,2192 Victoria University Jas,200 University of Melbourne Jas,200 University of Divinity Jas,200 Curtin University Jas,200 Curtin University Jas,200 Mestern Australia Jas,000 Murdoch University Jas,200 University of Western Australia Jas,000 University of Western Australia	Bond University	32,192
James Cook University 33,500 Queensland University of Technology 33,637 University of Queensland 33,641 University of Southern Queensland 35,000 University of the Sunshine Coast 34,450 South Australia 33,567 Flinders University 33,990 University of Adelaide 34,210 University of South Australia 32,500 Tasmania 32,192 University of Tasmania 32,192 Victoria 34,474 Deakin University 34,400 Federation University 35,000 La Trobe University 35,000 Monash University 35,013 RMIT 34,841 Swinburne University of Technology 33,500 The University of Melbourne 37,000 University of Divinity 32,192 Victoria University 34,220 Western Australia 34,000 Curtin University 33,000 Murdoch University 33,000 University of Western Australia 35,000	Central Queensland University	34,000
Queensland University of Technology33,637University of Queensland35,000University of Southern Queensland35,000University of the Sunshine Coast34,450South Australia33,567Flinders University33,990University of Adelaide34,210University of South Australia32,500Tasmania32,192University of Tasmania32,192Victoria34,470Deakin University35,000La Trobe University35,000Monash University35,000Monash University of Technology33,500The University of Melbourne37,000University of Divinity32,192Victoria University33,500The University of Divinity32,192Victoria University34,820Western Australia34,000Curtin University35,000Edith Cowan University33,000Murdoch University of Western Australia35,000University of Western Australia35,000	Griffith University	33,480
University of Queensland University of Southern Queensland University of the Sunshine Coast 33,500 University of the Sunshine Coast 34,450 South Australia 33,567 Flinders University 33,990 University of Adelaide 34,210 University of South Australia 32,500 Tasmania 32,192 University of Tasmania 32,192 Victoria 34,474 Deakin University 34,400 Federation University 35,000 La Trobe University 36,000 Monash University 37,000 Monash University of Technology The University of Technology The University of Technology The University of Melbourne University of Divinity 32,192 Victoria University 33,500 University of Divinity 33,200 Curtin University 33,000 Murdoch University 33,000 Murdoch University 33,000 University of Western Australia 35,000 University of Western Australia 35,000 University of Western Australia	James Cook University	33,500
University of Southern Queensland University of the Sunshine Coast 34,450 South Australia 33,567 Flinders University 33,990 University of Adelaide 34,210 University of South Australia 32,500 Tasmania 32,192 University of Tasmania 32,192 Victoria Deakin University 5,000 La Trobe University 7,000 Monash University 8,000 Monash University 8,000 The University of Technology The University of Melbourne University of Melbourne University of Divinity 32,192 Victoria University 33,500 University of Melbourne 37,000 University of Divinity 32,192 Victoria University 34,320 Western Australia 34,000 Curtin University 35,000 Edith Cowan University 33,000 Murdoch University 33,000 University of Western Australia 35,000 University of Western Australia	Queensland University of Technology	33,637
University of the Sunshine Coast 34,450 South Australia 33,567 Flinders University 33,990 University of Adelaide 34,210 University of South Australia 32,500 Tasmania 32,192 University of Tasmania 32,192 Victoria 34,474 Deakin University 35,000 Federation University 35,000 La Trobe University 35,013 RMIT 34,841 Swinburne University of Technology 33,500 The University of Melbourne 37,000 University of Divinity 32,192 Victoria University 34,320 Western Australia 34,000 Curtin University 35,000 Edith Cowan University 33,000 Murdoch University of Western Australia 35,000	University of Queensland	33,641
South Australia 33,567 Flinders University 33,990 University of Adelaide 34,210 University of South Australia 32,500 Tasmania 32,192 University of Tasmania 32,192 Victoria 34,474 Deakin University 35,000 La Trobe University 35,000 Monash University 35,013 RMIT 34,841 Swinburne University of Technology 33,500 The University of Melbourne 37,000 University of Divinity 32,192 Victoria University 34,320 Western Australia 34,000 Curtin University 35,000 Edith Cowan University 33,000 Murdoch University 33,000 University of Western Australia 35,000	University of Southern Queensland	35,000
Flinders University 33,990 University of Adelaide 34,210 University of South Australia 32,500 Tasmania 32,192 University of Tasmania 32,192 Victoria 34,474 Deakin University 35,000 La Trobe University 35,000 Monash University 35,013 RMIT 34,841 Swinburne University of Technology 33,500 The University of Melbourne 37,000 University of Divinity 32,192 Victoria University 34,320 Western Australia 34,000 Curtin University 35,000 Edith Cowan University 33,000 Murdoch University 33,000 University of Western Australia 35,000	University of the Sunshine Coast	34,450
University of Adelaide University of South Australia 32,500 Tasmania 32,192 University of Tasmania 32,192 Victoria 34,474 Deakin University 34,400 Federation University 35,000 La Trobe University 35,000 Monash University 35,013 RMIT 34,841 Swinburne University of Technology The University of Melbourne University of Melbourne 37,000 University of Divinity 32,192 Victoria University 35,000 Curtin University 35,000 Edith Cowan University 33,000 Murdoch University 33,000 University of Western Australia 35,000 University of Western Australia 35,000 University of Western Australia	South Australia	33,567
University of South Australia 32,500 Tasmania 32,192 University of Tasmania 32,192 Victoria 34,474 Deakin University 34,000 Federation University 35,000 La Trobe University 34,000 Monash University 35,013 RMIT 34,841 Swinburne University of Technology 33,500 The University of Melbourne 37,000 University of Divinity 32,192 Victoria University 34,320 Western Australia 34,000 Curtin University 35,000 Edith Cowan University 33,000 Murdoch University 33,000 University of Western Australia 35,000	Flinders University	33,990
Tasmania 32,192 University of Tasmania 32,192 Victoria 34,474 Deakin University 34,000 Federation University 35,000 La Trobe University 34,000 Monash University 35,013 RMIT 34,841 Swinburne University of Technology 37,000 University of Melbourne 37,000 University of Divinity 32,192 Victoria University 34,320 Western Australia 34,000 Curtin University 35,000 Edith Cowan University 33,000 Murdoch University 33,000 University of Western Australia 35,000	University of Adelaide	34,210
University of Tasmania 32,192 Victoria 34,474 Deakin University 34,400 Federation University 35,000 La Trobe University 34,000 Monash University 35,013 RMIT 34,841 Swinburne University of Technology 33,500 The University of Melbourne 37,000 University of Divinity 32,192 Victoria University 34,320 Western Australia 34,000 Curtin University 35,000 Edith Cowan University 33,000 Murdoch University 33,000 University of Western Australia 35,000	University of South Australia	32,500
Victoria 34,474 Deakin University 34,400 Federation University 35,000 La Trobe University 34,000 Monash University 35,013 RMIT 34,841 Swinburne University of Technology 33,500 The University of Melbourne 37,000 University of Divinity 32,192 Victoria University 34,320 Western Australia 34,000 Curtin University 35,000 Edith Cowan University 33,000 Murdoch University 33,000 University of Western Australia 35,000	Tasmania	32,192
Deakin University34,400Federation University35,000La Trobe University34,000Monash University35,013RMIT34,841Swinburne University of Technology33,500The University of Melbourne37,000University of Divinity32,192Victoria University34,320Western Australia34,000Curtin University35,000Edith Cowan University33,000Murdoch University33,000University of Western Australia35,000	University of Tasmania	32,192
Federation University La Trobe University 34,000 Monash University 35,013 RMIT Swinburne University of Technology The University of Melbourne University of Divinity Victoria University Western Australia Curtin University Edith Cowan University Murdoch University University of Western Australia 35,000 Murdoch University 35,000 University of Western Australia 35,000	Victoria	34,474
La Trobe University Monash University 35,013 RMIT Swinburne University of Technology The University of Melbourne University of Divinity Victoria University Western Australia Curtin University Edith Cowan University Murdoch University Murdoch University Murdoch University 34,000 Murdoch University 33,000 Murdoch University 33,000 University of Western Australia 35,000	Deakin University	34,400
Monash University RMIT Swinburne University of Technology The University of Melbourne University of Divinity Victoria University Vestern Australia Curtin University Edith Cowan University Murdoch University University of Western Australia 33,000 Murdoch University University of Western Australia 35,000	Federation University	35,000
RMIT Swinburne University of Technology 33,500 The University of Melbourne 37,000 University of Divinity 32,192 Victoria University 34,320 Western Australia Curtin University 35,000 Edith Cowan University 33,000 Murdoch University 33,000 University of Western Australia 35,000	La Trobe University	34,000
Swinburne University of Technology The University of Melbourne 37,000 University of Divinity 32,192 Victoria University 34,320 Western Australia Curtin University 35,000 Edith Cowan University 33,000 Murdoch University 33,000 University of Western Australia 35,000	Monash University	35,013
The University of Melbourne University of Divinity 32,192 Victoria University 34,320 Western Australia Curtin University 35,000 Edith Cowan University 33,000 Murdoch University 33,000 University of Western Australia 35,000	RMIT	34,841
University of Divinity Victoria University Western Australia Curtin University Edith Cowan University Murdoch University University of Western Australia 32,192 34,320 34,000 35,000	Swinburne University of Technology	33,500
Victoria University34,320Western Australia34,000Curtin University35,000Edith Cowan University33,000Murdoch University33,000University of Western Australia35,000	The University of Melbourne	37,000
Western Australia34,000Curtin University35,000Edith Cowan University33,000Murdoch University33,000University of Western Australia35,000	University of Divinity	32,192
Curtin University35,000Edith Cowan University33,000Murdoch University33,000University of Western Australia35,000	Victoria University	34,320
Edith Cowan University33,000Murdoch University33,000University of Western Australia35,000	Western Australia	34,000
Murdoch University 33,000 University of Western Australia 35,000	Curtin University	35,000
University of Western Australia 35,000	Edith Cowan University	33,000
University of Western Australia 35,000	Murdoch University	33,000
Sector average 34,244	University of Western Australia	35,000
	Sector average	34,244

RTP Stipend Duration by State

Figure 4. RTP Stipend duration averages by state as at 1 Jan 2024.

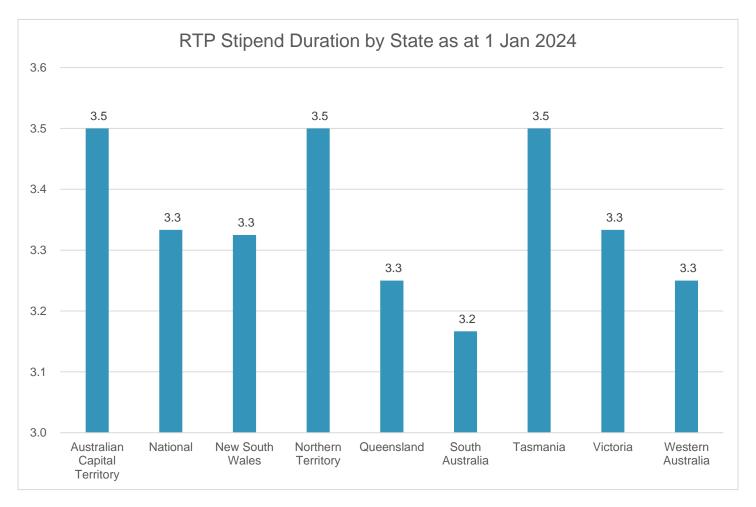


Table 3. RTP Stipend duration by institution and averages by state as at 1 Jan 2024.

Institution	RTP Stipend duration in years at Jan 2024
Australian Capital Territory	3.5
Australian National University	3.5
University of Canberra	3.5
National	3.3
Australian Catholic University	3.0
Torrens University	4.0
University of Notre Dame	3.0
New South Wales	3.3
Charles Sturt University	3.0
Macquarie University	3.0
Southern Cross University	3.3
University of New England	3.5

University of New South Wales	3.5
University of Newcastle	3.5
University of Sydney	3.5
University of Technology Sydney	3.5
University of Wollongong	3.5
Western Sydney University	3.0
Northern Territory	3.5
Batchelor Institute of Indigenous Tertiary Education	4.0
Charles Darwin University	3.0
Queensland	3.3
Bond University	3.0
Central Queensland University	3.0
Griffith University	3.5
James Cook University	3.5
Queensland University of Technology	3.5
University of Queensland	3.5
University of Southern Queensland	3.0
University of the Sunshine Coast	3.0
South Australia	3.2
Flinders University	3.0
University of Adelaide	3.5
University of South Australia	3.0
Tasmania	3.5
University of Tasmania	3.5
Victoria	3.3
Deakin University	3.5
Federation University	3.0
La Trobe University	3.5
Monash University	3.5
RMIT	3.5
Swinburne University of Technology	3.0
The University of Melbourne	3.5
University of Divinity	3.0
Victoria University	3.5
Western Australia	3.3
Curtin University	3.0
Edith Cowan University	3.0
Murdoch University	3.5
University of Western Australia	3.5
Sector average	3.3

RTP Stipend Base Rates by Network

Figure 5. RTP Stipend base rate averages by network as at 1 Jan 2024.

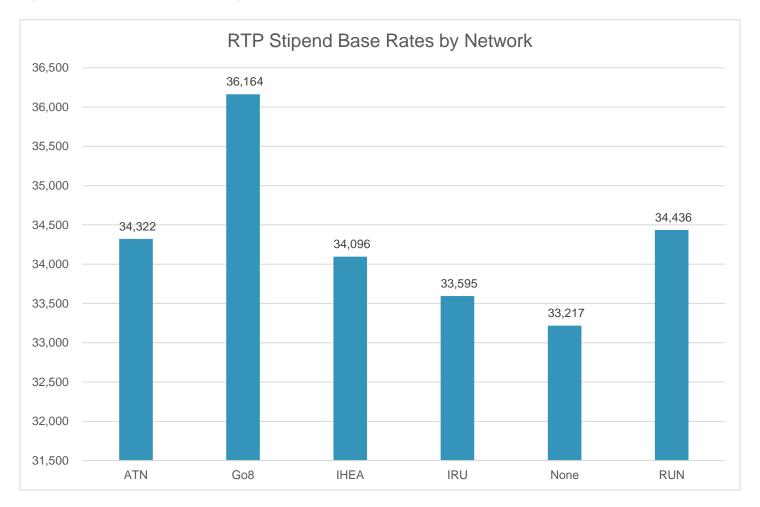


Table 4. RTP Stipend rates by institution and averages by network as at 1 Jan 2024.

Institution	RTP Base Rate \$ at Jan 1 2024
ATN	34,322
Curtin University	35,000
Deakin University	34,400
RMIT	34,841
University of Newcastle	32,192
University of South Australia	32,500
University of Technology Sydney	37,000
Go8	36,164
Australian National University	36,652
Monash University	35,013
The University of Melbourne	37,000
University of Adelaide	34,210
University of New South Wales	37,684

University of Queensland	
,	33,641
University of Sydney	40,109
University of Western Australia IHEA	35,000
	34,096
Torrens University	36,000
University of Divinity	32,192
IRU	33,595
Flinders University	33,990
Griffith University	33,480
James Cook University	33,500
La Trobe University	34,000
Murdoch University	33,000
University of Canberra	35,000
Western Sydney University	32,192
None	33,217
Australian Catholic University	32,192
Batchelor Institute of Indigenous Tertiary Education	34,192
Bond University	32,192
Charles Darwin University	32,192
Edith Cowan University	33,000
Macquarie University	35,000
Queensland University of Technology	33,637
Swinburne University of Technology	33,500
University of Notre Dame	32,192
University of Tasmania	32,192
University of Wollongong	34,000
Victoria University	34,320
RUN	34,436
Central Queensland University	34,000
Charles Sturt University	35,000
Federation University	35,000
Southern Cross University	32,192
University of New England	35,411
University of Southern Queensland	35,000
University of the Sunshine Coast	34,450
Sector average	34,244

RTP Stipend Duration by Network

Figure 6. RTP Stipend duration averages by network as at 1 Jan 2024.

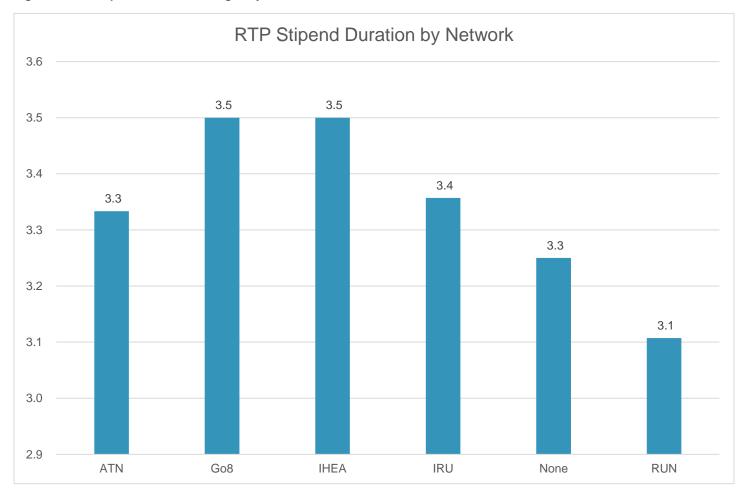


Table 5. RTP Stipend duration by institution and averages by network as at 1 Jan 2024.

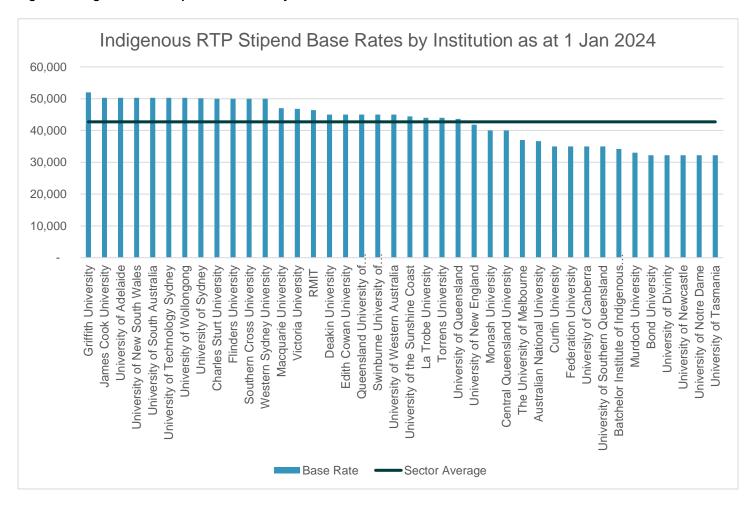
Institution	RTP Stipend duration in years at Jan 2024
ATN	3.3
Curtin University	3.0
Deakin University	3.5
RMIT	3.5
University of Newcastle	3.5
University of South Australia	3.0
University of Technology Sydney	3.5
Go8	3.5
Australian National University	3.5
Monash University	3.5
The University of Melbourne	3.5
University of Adelaide	3.5
University of New South Wales	3.5

University of Queensland	3.5
University of Sydney	3.5
University of Western Australia	3.5
IHEA	3.5
Torrens University	4.0
University of Divinity	3.0
IRU	3.4
Flinders University	3.0
Griffith University	3.5
James Cook University	3.5
La Trobe University	3.5
Murdoch University	3.5
University of Canberra	3.5
Western Sydney University	3.0
None	3.3
Australian Catholic University	3.0
Batchelor Institute of Indigenous Tertiary Education	4.0
Bond University	3.0
Charles Darwin University	3.0
Edith Cowan University	3.0
Macquarie University	3.0
Queensland University of Technology	3.5
Swinburne University of Technology	3.0
University of Notre Dame	3.0
University of Tasmania	3.5
University of Wollongong	3.5
Victoria University	3.5
RUN	3.1
Central Queensland University	3.0
Charles Sturt University	3.0
Federation University	3.0
Southern Cross University	3.3
University of New England	3.5
University of Southern Queensland	3.0
University of the Sunshine Coast	3.0
Sector average	3.3

Indigenous RTP Stipend Base Rates by Institution

The sector average RTP Base rate stipend for Indigenous candidates (minus institutional top-ups) as at 1 Jan 2024 is \$42,721. The average sector RTP Base rate stipend for Indigenous candidates is 24.7% higher than non-Indigenous candidates as at 1 Jan 2024. (2 institutions did not report RTP Stipend rates for Indigenous candidates)

Figure 7. Indigenous RTP Stipend base rates by institution as at 1 Jan 2024.



Indigenous RTP Stipend Duration by Institution

The sector average RTP Base rate duration for Indigenous candidates (minus extensions) for 2024 is 3.4 years. This is the same average duration as non-Indigenous candidates.

Figure 8. Indigenous RTP Stipend duration by institution as at 1 Jan 2024.

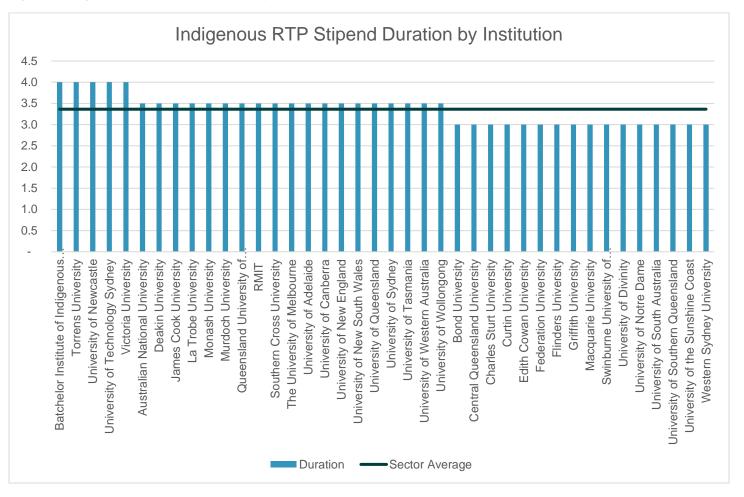


Table 6. Indigenous RTP Stipend base rates and duration as at 1 Jan 2024.

	Indigenous RTP Base	Indigenous RTP Duration	Indigenous RTP
Institution	Rate \$ Jan 2024	(years) Jan 2024	Extension Jan 2024
Griffith University	52,000	3	6 months
James Cook University	50,291	3.5	
University of New South			
Wales	50,291	3.5	
University of Wollongong	50,291	3.5	
University of Technology			
Sydney	50,291	4	
University of Adelaide	50,291	3.5	
University of South Australia	50,291	3	up to 6 months
University of Sydney	50,109	3.5	
Charles Sturt University	50,000	3	6 months
Flinders University	50,000	3	6 months
Southern Cross University	50,000	3.5	
Western Sydney University	50,000	3	6 months
Macquarie University	47,000	3	

Victoria University	46,800	4	
RMIT	46,428	3.5	
Deakin University	45,000	3.5	
Edith Cowan University	45,000	3	6 months
Queensland University of	-,	-	
Technology	45,000	3.5	
Swinburne University of			
Technology	45,000	3	6 months
University of Western			
Australia	45,000	3.5	
University of the Sunshine			
Coast	44,450	3	6 months
	44,000 plus \$3,000 per		
La Traba University	annum research support for	2.5	C va a vatha
La Trobe University	3 years	3.5	6 months
Torrens University	44,000	2.5	2
University of Queensland	43,641	3.5	3 months
Sector average	42,721	3.4	
	41,849 plus \$7,000 per		
University of New England	annum cultural supervision/ mentoring	3.5	
Monash University	40,013	3.5	
Central Queensland University	40,000	3.5	6-12 months
The University of Melbourne	37,000	3.5	0-12 111011(115
Australian National University	36,652	3.5	3 -6 months
, i	· ·	3.5	2 -0 1110111115
University of Canberra	35,000		3- 6 months
Curtin University	35,000	3	
Federation University	35,000	3	6 months
University of Southern Queensland	35,000	3	6 months
Batchelor Institute of	33,000	3	o months
Indigenous Tertiary Education	34,192	4	
Murdoch University	33,000	3.5	
University of Tasmania	32,192	3.5	
Bond University	32,192	3.3	
University of Divinity	32,192	3	
University of Newcastle	32,192	4	
University of Notre Dame	32,192	3	12 months
Australian Catholic University	not reported	not reported	12 111011(115
	· · · · · · · · · · · · · · · · · · ·	not reported	
Charles Darwin University	not reported	3	

Indigenous RTP Stipend Base Rate by State

Figure 9. Indigenous RTP Stipend base rate averages by state as at 1 Jan 2024.

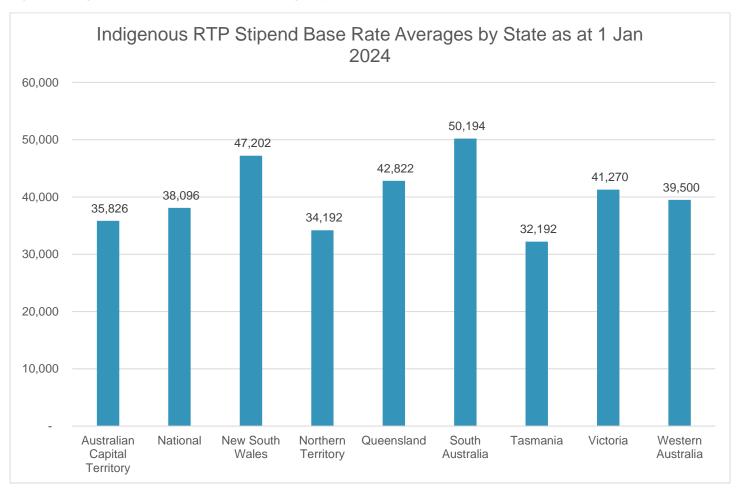


Table 7. Indigenous RTP Stipend rates by institution and averages by state as at 1 Jan 2024.

Institution	RTP Base Rate \$ at Jan 2024
Australian Capital Territory	35,826
Australian National University	36,652
University of Canberra	35,000
National	38,096
Torrens University	44,000
University of Notre Dame	32,192
New South Wales	47,202
Charles Sturt University	50,000
Macquarie University	47,000
Southern Cross University	50,000

University of New England	41,849
University of New South Wales	50,291
University of Newcastle	32,192
University of Sydney	50,109
University of Technology Sydney	50,291
University of Wollongong	50,291
Western Sydney University	50,000
Northern Territory	34,192
Batchelor Institute of Indigenous Tertiary Education	34,192
Queensland	42,822
Bond University	32,192
Central Queensland University	40,000
Griffith University	52,000
James Cook University	50,291
Queensland University of Technology	45,000
University of Queensland	43,641
University of Southern Queensland	35,000
University of the Sunshine Coast	44,450
South Australia	50,194
Flinders University	50,000
University of Adelaide	50,291
University of South Australia	50,291
Tasmania	32,192
University of Tasmania	32,192
Victoria	41,270
Deakin University	45,000
Federation University	35,000
La Trobe University	44,000
Monash University	40,013
RMIT	46,428
Swinburne University of Technology	45,000
The University of Melbourne	37,000
University of Divinity	32,192
Victoria University	46,800
Western Australia	39,500
Curtin University	35,000
Edith Cowan University	45,000
Murdoch University	33,000
University of Western Australia	45,000
Sector average	42,721
•	,

Indigenous RTP Stipend Duration by State

Figure 10. Indigenous RTP Stipend duration averages by state as at 1 Jan 2024.

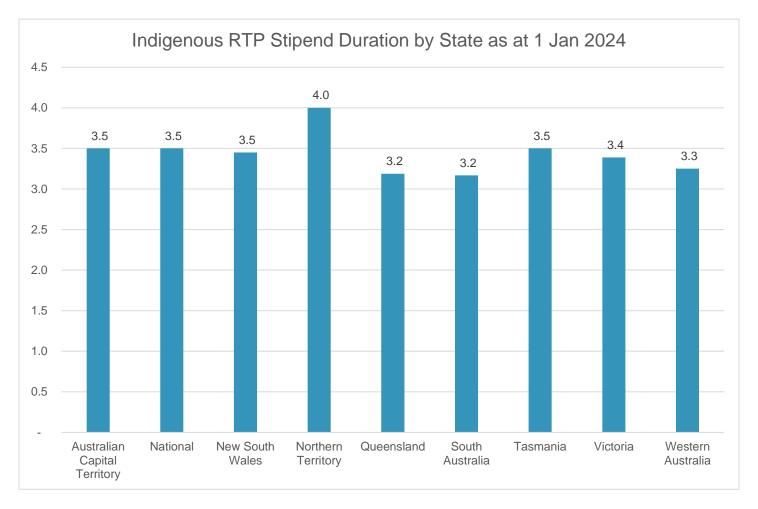


Table 8. Indigenous RTP Stipend duration by institution and averages by state as at 1 Jan 2024.

Institution	RTP Stipend duration in years at Jan 2024
Australian Capital Territory	3.5
Australian National University	3.5
University of Canberra	3.5
National	3.5
Torrens University	4.0
University of Notre Dame	3.0
New South Wales	3.5
Charles Sturt University	3.0
Macquarie University	3.0
Southern Cross University	3.5
University of New England	3.5

University of New South Wales	3.5
University of Newcastle	4.0
University of Sydney	3.5
University of Technology Sydney	4.0
University of Wollongong	3.5
Western Sydney University	3.0
Northern Territory	4.0
Batchelor Institute of Indigenous Tertiary Education	4.0
Queensland	3.2
Bond University	3.0
Central Queensland University	3.0
Griffith University	3.0
James Cook University	3.5
Queensland University of Technology	3.5
University of Queensland	3.5
University of Southern Queensland	3.0
University of the Sunshine Coast	3.0
South Australia	3.2
Flinders University	3.0
University of Adelaide	3.5
University of South Australia	3.0
Tasmania	3.5
University of Tasmania	3.5
Victoria	3.4
Deakin University	3.5
Federation University	3.0
La Trobe University	3.5
Monash University	3.5
RMIT	3.5
Swinburne University of Technology	3.0
The University of Melbourne	3.5
University of Divinity	3.0
Victoria University	4.0
Western Australia	3.3
Curtin University	3.0
Edith Cowan University	3.0
Murdoch University	3.5
University of Western Australia	3.5
Sector average	3.4

Indigenous RTP Stipend Base Rates by Network

Figure 11. Indigenous RTP Stipend base rate averages by network as at 1 Jan 2024.

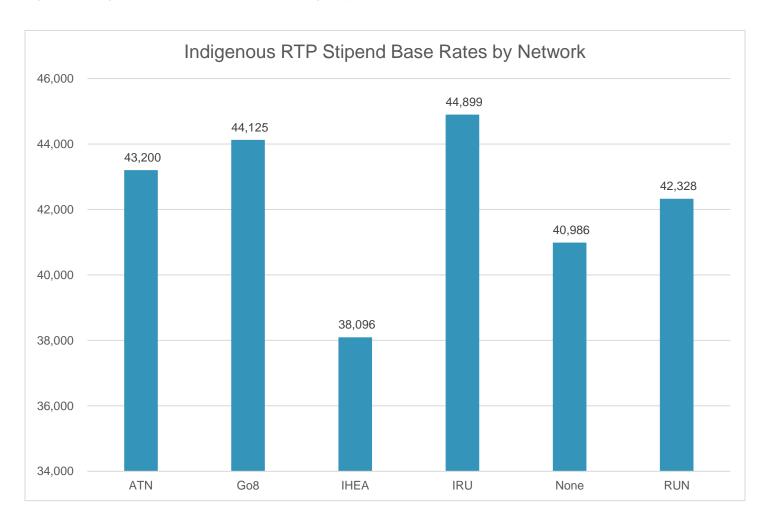


Table 9. Indigenous RTP Stipend rates by institution and averages by network as at 1 Jan 2024.

Institution	RTP Base Rate \$ at Jan 1 2024	
ATN	43	3,200
Curtin University	35	5,000
Deakin University	45	5,000
RMIT	46	6,428
University of Newcastle	32	2,192
University of South Australia	50	0,291
University of Technology Sydney	50	0,291
Go8	44	4,125
Australian National University	36	6,652
Monash University	40	0,013

The University of Melbourne	37,000
University of Adelaide	50,291
University of New South Wales	50,291
University of Queensland	43,641
University of Sydney	50,109
University of Western Australia	45,000
IHEA	38,096
Torrens University	44,000
University of Divinity	32,192
IRU	44,899
Flinders University	50,000
Griffith University	52,000
James Cook University	50,291
La Trobe University	44,000
Murdoch University	33,000
University of Canberra	35,000
Western Sydney University	50,000
None	40,986
Batchelor Institute of Indigenous Tertiary Education	34,192
Bond University	32,192
Edith Cowan University	45,000
Macquarie University	47,000
Queensland University of Technology	45,000
Swinburne University of Technology	45,000
University of Notre Dame	32,192
University of Tasmania	32,192
University of Wollongong	50,291
Victoria University	46,800
RUN	42,328
Central Queensland University	40,000
Charles Sturt University	50,000
Federation University	35,000
Southern Cross University	50,000
University of New England	41,849
University of Southern Queensland	35,000
University of the Sunshine Coast	44,450
Sector average	42,721

Indigenous RTP Stipend Duration by Network

Figure 12. RTP Stipend duration averages by network as at 1 Jan 2024.

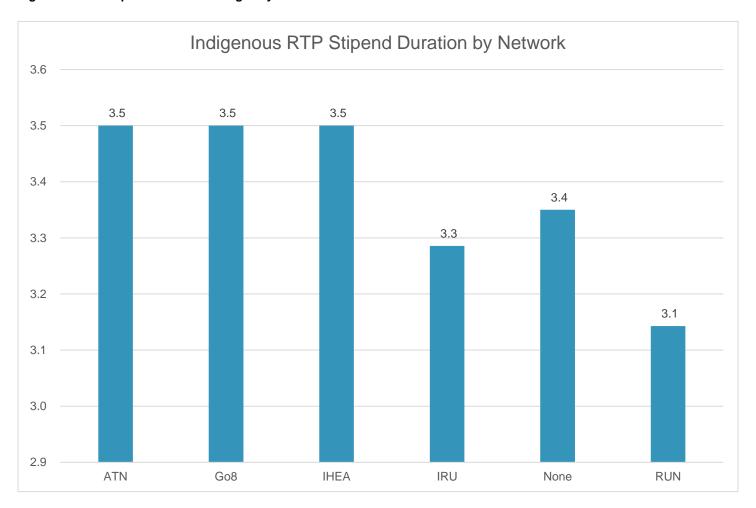


Table 10. Indigenous RTP Stipend duration by institution and averages by network as at 1 Jan 2024.

Institution	RTP Stipend duration in years at Jan 2024
ATN	3.5
Curtin University	3.0
Deakin University	3.5
RMIT	3.5
University of Newcastle	4.0
University of South Australia	3.0
University of Technology Sydney	4.0
Go8	3.5
Australian National University	3.5

Monash University	3.5
The University of Melbourne	3.5
University of Adelaide	3.5
University of New South Wales	3.5
University of Queensland	3.5
University of Sydney	3.5
University of Western Australia	3.5
IHEA	3.5
Torrens University	4.0
University of Divinity	3.0
IRU	3.3
Flinders University	3.0
Griffith University	3.0
James Cook University	3.5
La Trobe University	3.5
Murdoch University	3.5
University of Canberra	3.5
Western Sydney University	3.0
None	3.4
Batchelor Institute of Indigenous Tertiary Education	4.0
Bond University	3.0
Edith Cowan University	3.0
Macquarie University	3.0
Queensland University of Technology	3.5
Swinburne University of Technology	3.0
University of Notre Dame	3.0
University of Tasmania	3.5
University of Wollongong	3.5
Victoria University	4.0
RUN	3.1
Central Queensland University	3.0
Charles Sturt University	3.0
Federation University	3.0
Southern Cross University	3.5
University of New England	3.5
University of Southern Queensland	3.0
University of the Sunshine Coast	3.0
Sector average	3.4